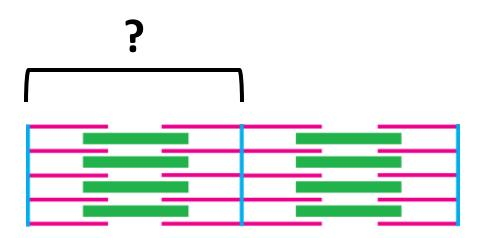
Quiz Section Test 4-AB Answers are given in red.

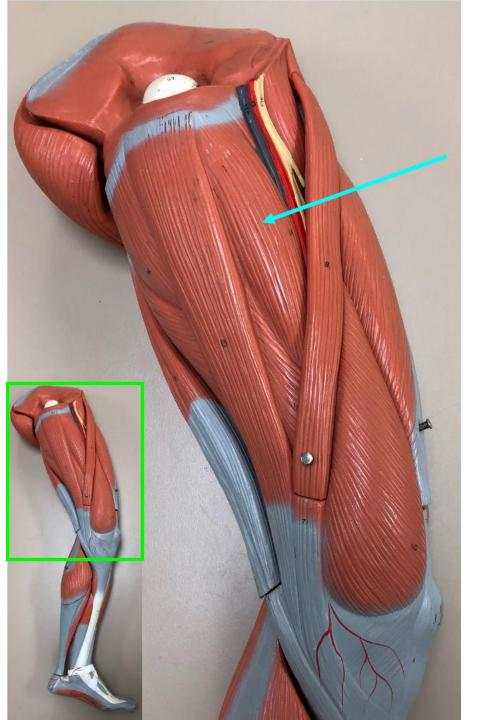


1. What is the term for the contractile unit in a myofibril?

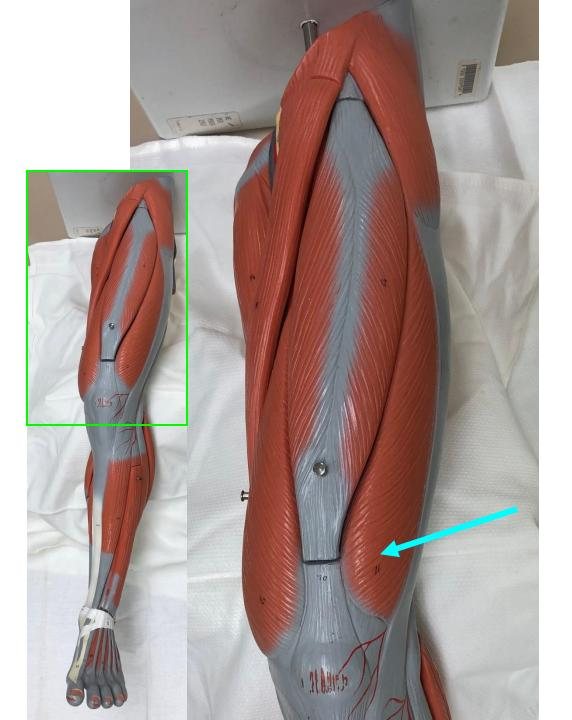
sarcomere



- 2. Which of the following muscles is shown by the arrow?
- a. pronator teres
- b. flexor carpi radialis
- c. extensor carpi ulnaris
- d. extensor carpi radialis
- e. brachioradialis



- 3. Which of the following is the action of the muscle indicated by the arrow?
- a. abduction of the thigh
- b. flexion of the thigh
- c. lateral rotation of the thigh
- d. medial rotation of the thigh
- e. adduction of the thigh



4. Name the muscle indicated by the arrow.

vastus lateralis

- 5. Which of the following might be observed in a patient with an <u>upper motor neuron</u> disorder?
- a. weak or absent stretch reflex
- b. bradykinesia
- c. hyperreflexia and hypertonia
- d. resting tremor